
Behavioral Risk Factor Surveillance System

Regional Data Summary



Northeast Region 2005

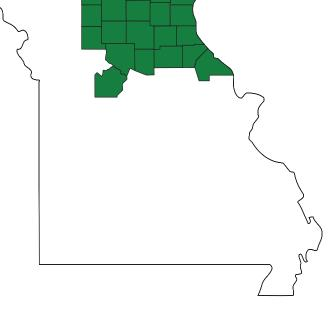




Table of Contents



Counties of the Northeast Region:

Adair, Chariton, Clark, Grundy, Knox, Lewis, Linn, Livingston, Macon, Marion, Mercer, Monroe, Pike, Putnam, Ralls, Randolph, Saline, Schuyler, Scotland, Shelby, Sullivan

2005 Behavioral Risk Factor Surveillance System

Regional Data Summary: Northeast Region

Introduction
Perception of Own Health
Health Care Access and Utilization4
Tobacco Use5
Cardiovascular Disease and Diabetes Risk Factors 6
Other Health Indicators9
Appendix A

About the Behavioral Risk Factor Surveillance System (BRFSS)

The Missouri Department of Health and Senior Services (DHSS) conducts ongoing surveillance with the assistance of the Centers for Disease Control and Prevention (CDC). DHSS contracted with an entity to conduct telephone interviews with about 5,164 Missourians, 18 years of age and older, during the year and request participation in the BRFSS. Interviewers ask questions related to health behaviors, screening, quality of life, mental health, impairment and access to health care and insurance.

For more information about any of these health topics or about the Behavioral Risk Factor Surveillance System, contact the local public health agency in your county. Additional information is available from the DHSS, Section for Chronic Disease Prevention and Nutrition Services at 573-522-2800. Electronic versions are available at: http://www.dhss.mo.gov/BRFSS/Data.html.



Missouri Department of Health and Senior Services P.O. Box 570 Jefferson City, MO 65102 www.dhss.mo.gov AN EQUAL OPPORTUNITY /
AFFIRMATIVE ACTION EMPLOYER
Services provided on a non-discriminatory basis.

Alternate forms of this publication for persons with disabilities are available through the contacts listed above. Hearing impaired citizens telephone 1-800-735-2966.

Introduction

Although nearly 85% of Missourians perceive themselves to be in good to excellent health, Missouri ranks above U.S. rates for the leading causes of death - heart disease, cancer, stroke, and chronic lung disease (emphysema).

Research shows that most of these diseases are related to personal health behaviors. Smoking, a diet high in fat and low in fruits and vegetables, obesity, and sedentary lifestyle are the major contributors to poor health, yet these behaviors can be changed to improve one's well being.

In 1985, the Missouri Department of Health, in collaboration with the Centers for Disease Control and Prevention (CDC), began to gather information about these and other health behaviors and practices among Missourians through the Behavioral Risk Factor Surveillance System (BRFSS).

This report contains the results of the 2005 survey for the state and the Northeast Region. The regional data are similar to that of Missouri as a whole. This report contains age-adjusted prevalence results standardized to the 2005 U.S. standard population.

Crude and age adjusted prevalence rates are provided in Appendix A. The regional data are similar to that of Missouri as a whole. Unfortunately, Missouri is among the leading states for the percentage of persons who smoke or are obese, among other unhealthy behaviors.

Although Missourians may "feel good," their high rates of unhealthy lifestyle behaviors as well as premature death (before age 75) due to chronic diseases indicate that there are opportunities to improve the health habits of Missourians.

Missourians may "feel good," but their high rates of unhealthy lifestyle behaviors indicate that there are opportunities to improve their health habits.

Perception of Own Health

Would you say that in general your health is...

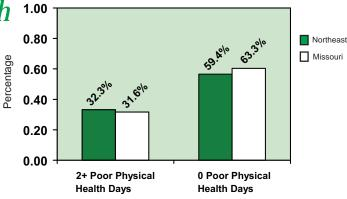
78.5% of Northeast Region residents rate their health as good to excellent, compared with 82.9% for residents statewide (Fig. 1).

Figure 1. Perception of General Health* Northeast 0.80 Percentage Missouri 0.60 0.40 0.20 0.00 Very Good Excellent Own Health Rating

How many days in the past month was your physical health not good?

63.3% of Missouri residents statewide and 59.4% of Northeast Region residents said there were not days when their physical health was not good (Fig. 2).

Figure 2. Perception of Physical Health*

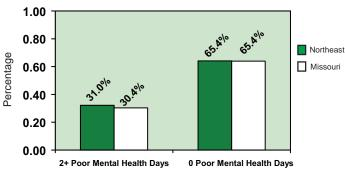


^{*}Age adjusted prevalence

How many days in the past month was your mental health not good?

65.4% Missouri residents statewide and 65.4% of Northeast Region residents said there were no days when their mental health was not good (Fig. 3).





^{*}Age adjusted prevalence

^{*}Age adjusted prevalence

Health Care Access & Utilization

Do you have one person you think of as your personal doctor or health care provider?

Is there more than one, or is there no person who you think of as your personal doctor or health care provider?

73.9% of Northeast Region residents think of one person as their regular health care provider, 17.9% think of no one and 8.2% think of more than one person. Percentages were comparable for residents statewide (Fig. 4).

1.00
0.80
0.80
0.60
0.40
0.20
None
One
More Than One

Figure 4. Perception of Having a Regular Provider*

Think of Someone As Regular Health Care Provider

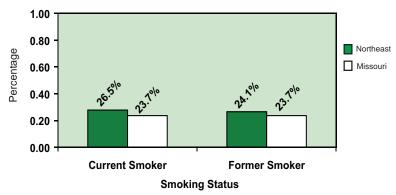
^{*}Age adjusted prevalence

Tobacco Use

Do you currently smoke?

26.5% of Northeast Region residents currently smoke compared with 23.7% residents statewide. The prevalence of former smokers is 24.1% for Northeast Region residents and 23.7% for residents statewide (Fig. 5).

Figure 5. Prevalence of Smoking*



*Age adjusted prevalence

Cardiovascular Disease & Diabetes

Cardiovascular Disease and Diabetes Risk Factors

- 33.9% Northeast Region residents are overweight compared with 36.4% of residents statewide (Fig. 6).
- 28.9% Northeast Region residents are obese compared with 26.2% of residents statewide.
- 31.0% Northeast Region residents have been told by a health care professional that they have high blood pressure compared with 27.4% of residents statewide.
- 28.3% Northeast Region residents have been told by a health care professional that they have high cholesterol compared with 29.2% of residents statewide.
- 26.0% Northeast Region residents are sedentary (have no leisure time exercise in the past 30 days) compared with 25.1% of residents statewide.
- 46.1% Northeast Region residents engage in regular sustained or vigorous physical activity compared with 50.6% of residents statewide.
- 22.5% Northeast Region residents eat five or more servings of fruits and vegetables a day compared with 22.6% residents statewide.
- The prevalence of diabetes among Northeast Region residents is 9.4% compared with 7.7% of residents statewide.

1.00 0.80 Northeast Percentage Missouri 0.60 0.40 0.20 0.00 High Blood No Physical Vigorous Overweight 5+ Fruits & Obese Hiah Diabetes Physical Vegetables Pressure Cholesterol Exercise Per Day

Figure 6. Cardiovascular Disease and Diabetes Risk Factors*

Cardiovascular Disease and Diabetes Risk Factors

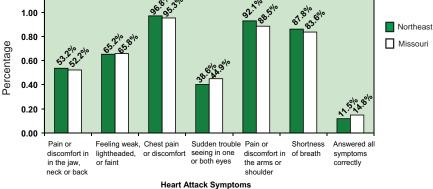
^{*}Age adjusted prevalence

Which of the following do you think is a symptom of a heart attack?

Missourians were asked about their knowledge of the symptoms of heart attack (Fig. 7). Pain or discomfort in the chest, arms, or shoulder and shortness of breath were the most recognized symptoms of heart attack by Northeast Region residents and residents statewide.

88.5% 81.8°10 1.00 0.80

Figure 7. Knowledge of Heart Attack Symptoms*

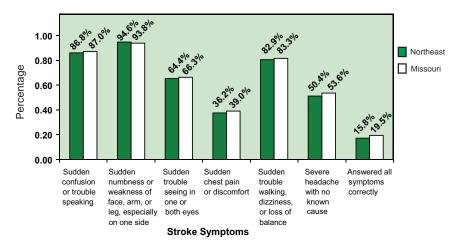


^{*}Age adjusted prevalence

Which of the following do you think is a symptom of a stroke?

Missourians were asked about their knowledge of the symptoms of stroke (Fig. 8). Symptoms of stroke most recognized by residents of Northeast Region and statewide were sudden confusion or trouble speaking, sudden numbness or weakness of face, arm, or leg, especially on one side, and sudden trouble walking, dizziness, or loss of balance.

Figure 8. Knowledge of Stroke Symptoms*



^{*}Age adjusted prevalence

Has a doctor, nurse or other health professional ever told you that you had...

Missourians were asked if they had ever had a heart attack, angina, or stroke (Fig. 9).

7.5% of Northeast Region residents have had heart attacks compared to 5.0% of residents statewide.

5.4% of Northeast Region residents have had angina compared to 4.6% of residents statewide.

4.5% of Northeast Region residents have had a stroke compared to 3.2% of residents statewide.

0.25 0.20 Northeast Missouri Percentage 0.15 0.10 7.5% 5.4%_ 4.6% 5.0% 4.5% 0.05 3.2% 0.00 Myocardial Infarction Angina (Coronary Stroke (Heart Attack) **Heart Disease)**

Cardiovascular Diseases

Figure 9. Cardiovascular Disease Prevalence*

*Age adjusted prevalence

Other Health Indicators

Health Care Access and Utilization

- In the past year, 18.6% of Northeast Region residents report they lack any kind of health care coverage compared with residents statewide at 13.0%.
- In the past twelve months, 15.0% of Northeast Region residents cited cost as a barrier to receiving health care compared with 13.5% of residents statewide.

HIV/AIDS

- 28.7% of Northeast Region adults, 18 to 64 years of age, within the past year have been tested for HIV compared with 37.7% of adults statewide.
- 47.6% of Northeast Region adults, 18 to 64 years of age, within the past 3 years have been tested for HIV compared with 47.0% of adults statewide.
- 1.5% of Northeast Region adults, 18 to 64 years of age, based on sexual behaviors within the past year are considered at risk for HIV compared with 3.7% of adults statewide.

Vaccinations

- 69.1% of all Northeast Region residents, age 65 and older, have had a flu shot in the past year compared with 61.7% residents statewide.
- 0.4% of all Northeast Region residents, age 65 and older, have had a flu nasal spray vaccination in the past year compared with 0.6% of residents statewide.
- 63.2% of all Northeast Region residents, age 65 and older, have had a pneumonia vaccination in the past year compared with 64.8% residents statewide.

Asthma

- 14.2% of Northeast Region residents and 14.3% of residents statewide have said that a doctor has told them that they have asthma.
- 8.7% of Northeast Region residents and 9.0% of residents statewide reported that they currently have asthma.

Appendix A

		Northeast Region		Statewide	
Survey Question	Risk Factors	Crude	Age Adjusted	Crude	Age Adjusted
Perception of "own health"	Excellent	16.51%	17.22%	17.15%	17.41%
	Very good	30.92%	31.76%	34.60%	34.80%
	Good	29.32%	29.51%	30.69%	30.68%
	Fair	16.01%	14.87%	12.43%	12.20%
	Poor	7.24%	6.64%	5.13%	4.91%
How many days in the past month was your health not good?	Physical health 0 days	58.89%	59.44%	63.21%	63.26%
	Physical health 2+ days	33.04%	32.32%	31.71%	31.62%
	Mental health 0 days	65.88%	65.43%	65.83%	65.44%
	Mental health 2+ days	30.39%	30.96%	30.02%	30.36%
Someone you think	Yes, one person	74.32%	73.92%	75.81%	75.69%
of as your personal	More than one person	8.29%	8.23%	7.68%	7.58%
physician	No, one person	17.39%	17.85%	16.51%	16.73%
Health care access/utilization	No health care Cost barrier in the past year	17.72% 14.44%	18.61% 14.95%	12.91% 13.31%	13.02% 13.48%
HIV/AIDS	HIV test past year	27.32%	28.66%	36.70%	37.73%
	HIV test past 3 years	48.16%	47.59%	46.14%	47.04%
	At risk	1.56%	1.48%	3.69%	3.70%
Vaccinations	Flu vaccination Flu nasal spray vaccination Pneumonia vaccination	69.10% 0.37% 63.21%	69.10% 0.37% 63.21%	61.72% 0.62% 64.77%	61.74% 0.62% 64.80%
Asthma	Have asthma	14.96%	14.21%	14.22%	14.28%
	Still have asthma	9.23%	8.68%	8.98%	9.03%
Tobacco use	Current smoker	24.91%	26.50%	23.40%	23.65%
	Former smoker	25.19%	24.11%	24.20%	23.69%

		Northeast Region		Statewide	
Survey Question	Risk Factors	Crude	Age Adjusted	Crude	Age Adjusted
Cardiovascular disease & diabetes risk factors	Overweight	34.01%	33.86%	36.48%	36.35%
	Obese	27.98%	28.85%	26.26%	26.23%
	Have high blood pressure	32.83%	31.00%	28.21%	27.44%
	Have high cholesterol	30.19%	28.29%	30.12%	29.19%
	No physical activity	26.56%	26.00%	25.41%	25.05%
	Vigorous physical activity	44.67%	46.05%	49.79%	50.62%
	5+ fruits and vegetables/day	23.43%	22.51%	22.58%	22.62%
	Have diabetes	9.90%	9.39%	7.92%	7.66%
Cardiovascular disease heart attack symptom knowledge	Pain or discomfort in the jaw, neck, or back	53.23%	53.20%	52.67%	52.20%
	Feeling weak, lightheaded, or faint	64.46%	65.20%	63.35%	65.80%
	Chest pain or discomfort	96.30%	96.80%	95.18%	95.30%
	Sudden trouble seeing in one or both eyes	38.63%	38.60%	44.85%	44.90%
	Pain or discomfort in the arms or shoulder	91.37%	92.10%	88.43%	88.50%
	Shortness of breath	87.41%	87.80%	83.45%	83.60%
	Answered all symptoms correctly	11.33%	11.50%	14.75%	14.80%

		Northeast Region		Statewide	
			Age		Age
Survey Question	Risk Factors	Crude	Adjusted	Crude	Adjusted
Cardiovascular disease stroke symptom knowledge	Sudden confusion or trouble speaking	86.29%	86.80%	86.82%	87.00%
	Sudden numbness or weakness of face, arm or leg, especially on one side	94.40%	94.60%	93.60%	93.80%
	Sudden trouble seeing in one or both eyes	64.05%	64.40%	65.98%	66.30%
	Sudden chest pain or discomfort	35.38%	36.20%	38.86%	39.00%
	Sudden trouble walking, dizziness, or loss of balance	82.53%	82.90%	83.16%	83.30%
	Severe headache with no known cause	50.24%	50.40%	53.68%	53.60%
	Answered all symptoms correctly	15.08%	15.80%	19.48%	19.50%
Cardiovascular disease prevalence	Ever had a heart attack	7.94%	7.48%	5.21%	5.00%
	Ever had angina	6.13%	5.37%	4.83%	4.64%
	Ever had a stroke	5.31%	4.53%	3.38%	3.23%